RESEARCH

INDEPENDENT INVESTMENT RESEARCH

BKI Investment Company Limited (BKI)



www.bkilimited.com.au

Company Overview

BKI came into existence as a result of the acquisition of the investment portfolio of Brickworks Limited in 2003. BKI invests in a portfolio of domestic equities and has long-term investment horizon. The portfolio is managed internally.

Investment Objective

The company aims to generate an increasing income stream for distribution to shareholders in the form of fully franked dividends, to the extent imputation tax credits are available, through an investment in a portfolio of assets that are also able to deliver long-term capital growth.

Style and Process

BKI has a buy-and-hold, style neutral investment style. The company has no sector or stock investment limitations and the company focuses on the investment merits of individual stocks rather than market or economic trends. Stock selection is based on 5 basic fundamentals: (1) Income – BKI seeks to invest in securities that offer an attractive fully franked yield; (2) Principal activity – potential investments are required to have sustainable business models and a competitive advantage in their respective markets; (3) Debt levels – BKI focuses on companies with low debt levels and high interest coverage ratios; (4) Management and Board – a strong and experienced board and management team that has a proven history of creating shareholder wealth is required for a stock to be considered; (5) Earnings and valuation – potential investments must offer sufficient earnings growth and be valued attractively. If the potential investment passes the above filters, the security is taken to the Investment Committee (IC) for approval. The IC comprises the majority of the Board.

Portfolio Characteristics

BKI invests only in ASX-listed stocks and interest bearing securities. The portfolio has a focus on large cap stocks, with 55% of the portfolio invested in the top 50 stocks as at 30 September 2011. This is to be expected given the focus on companies offering an attractive yield. The company has a long term approach to investing and as such has low portfolio churn. The company has a benchmark unaware investment approach, with no restrictions regarding the minimum or maximum investment in any individual stock or sector. As such, the company has the ability to heavily weight the portfolio to a single stock or sector.

Independent Investment Research Comments

BKI offers investors cost-effective access to a portfolio of ASX-listed securities. The portfolio (pre-tax NTA plus dividends) declined 6.6% over the September quarter, outperforming the benchmark index (S&P/ASX 300 Acc. Index) by 5.1%. We note that BKI's largest investment (NHC) is an operating subsidiary of the company's largest shareholder, who is also the previous manager of the portfolio. The discount to pre-tax NTA expanded to 15.1% over the September quarter, to be trading above the average discount of 10.4%.



LMI TYPE
Listed investment company
INVESTMENT AREA
Australia
INVESTMENT ASSETS
Listed companies and other
INVESTMENT SECTORS
Diversified

Key Investment Information	
Price as at 23 November 2011	\$1.16
Market cap (\$M)	491.5
Shares on issue (M)	425.5
Shares traded (\$M p.a)	49.1
12-month L/H (\$)	1.04/1.28
Listing date	December 2003
Fees	
Management Fee (%)	0.18
Performance incentives (%)	na

Pre-tax NTA Performance Analytics (including dividends)		
S&P/ASX 300 Acc		SX 300 Acc
	1 Yr	3 Yr (p.a.)
Excess Per. (%)	6.00	3.10
TE (%)	4.69	5.10

Benchmark returns are purely pre-tax, whereas LIC returns incorporate realised capital gains tax and therefore understate portfolio performance to a degree.

Dividend Yield	(%)
FY09	5.81ff
FY10	5.31ff
FY11	5.21ff

Substantial Shareholders	(%)
Washington H Soul Pattinson & Company Limited	13.6
As at 30 Septembe	r 2011

Board of Directors

Robert Millner Chairman (Executive)
Tom Millner CEO (Executive)
Alexander Payne Director (Executive)
David Hall Director (Non-Executive)
Ian Huntley Director (Executive)
Jamie Pinto Company Secretary

Other Data

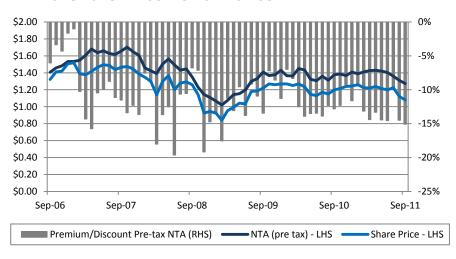
- ♦ Options None on issue
- ♦ **Dividend policy** To generate an increasing income stream for distribution to shareholders in the form of fully franked dividends. Target payout ratio of 90%-95% of operating profits.
- ♦ Capital management policy BKI regularly reviews the capital structure. BKI has conducted SPP's and Renounceable Rights Issues in the past. No share buyback in place.
- ♦ LIC tax concessions Yes
- ♦ DRP available Yes

BKI's Portfolio (Top 10) Weighting

Code	Portfolio	S&P/ASX 300 Index
	(%)	(%)
NHC	14.6	na
BHP	8.9	10.5
CBA	7.7	6.6
NAB	7.6	4.6
WBC	4.6	5.8
WES	4.3	3.0
TLS	4.2	3.6
WOW	3.3	2.8
AGK	3.0	0.6
СРВ	3.0	0.3
	61.2	37.8

Source all figures: BKI/Independent Investment Research/IRESS. All data as at 30 September 2011 unless otherwise specified

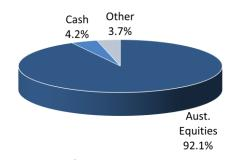
NAV & Share Price Performance



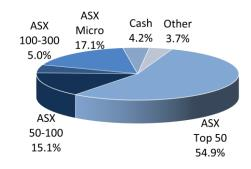
Sector Breakdown

Sector	(%)
Energy	19.7
Materials	11.2
Industrials	7.5
Consumer Discretionary	4.7
Consumer Staples	11.3
Healthcare	1.0
Financials (ex Property)	35.2
Property	0.3
Information Technology	0.0
Telecommunication Services	5.3
Utilities	3.9

Asset Weighting



Size Weighting



Key Positive Contributors

- Fleetwood Corporation
- Rio Tinto Limited
- ANZ Banking Corporation

Key Negative Contributors

- ♦ National Australia Bank
- Campbell Brothers Limited
- ♦ TPG Telecom Limited

DISCLAIMER AND DISCLOSURE OF INTERESTS

Independent Investment Research has been commissioned to produce this report.

This publication has been prepared by Independent Investment Research Pty Limited ("IIR") (ABN 90 111 536 700), an Australian Financial Services Licensee (AFSL no. 293655). IIR has been commissioned to prepare this independent research report (the "Report") and will receive fees for its preparation. Each company specified in the Report (the "Participants") has provided IIR with information about its current activities. Whilst the information contained in this publication has been prepared with all reasonable care from sources that IIR believes are reliable, no responsibility or liability is accepted by IIR for any errors, omissions or misstatements however caused. In the event that updated or additional information is issued by the "Participants", subsequent to this publication, IIR is under no obligation to provide further research unless commissioned to do so. Any opinions, forecasts or recommendations reflects the judgment and assumptions of IIR as at the date of publication and may change without notice. IIR and each Participant in the Report, their officers, agents and employees exclude all liability whatsoever, in negligence or otherwise, for any loss or damage relating to this document to the full extent permitted by law. This publication is not and should not be construed as, an offer to sell or the solicitation of an offer to purchase or subscribe for any investment. Any opinion contained in the Report is unsolicited general information only. Neither IIR nor the Participants are aware that any recipient intends to rely on this Report or of the manner in which a recipient intends to use it. In preparing our information, it is not possible to take into consideration the investment objectives, financial situation or particular needs of any individual recipient. Investors should obtain individual financial advice from their investment advisor to determine whether opinions or recommendations (if any) contained in this publication are appropriate to their investment objectives, financial situation or particular needs before acting on such opinions or recommendations. This report is intended for the residents of Australia. It is not intended for any person(s) who is resident of any other country. This document does not constitute an offer of services in jurisdictions where IIR or its affiliates do not have the necessary licenses. IIR and/or the Participant, their officers, employees or its related bodies corporate may, from time to time hold positions in any securities included in this Report and may buy or sell such securities or engage in other transactions involving such securities. IIR and the Participant, their directors and associates declare that from time to time they may hold interests in and/or earn brokerage, fees or other benefits from the securities mentioned in this publication.

IIR, its officers, employees and its related bodies corporate have not and will not receive, whether directly or indirectly, any commission, fee, benefit or advantage, whether pecuniary or otherwise in connection with making any statements and/or recommendation (if any), contained in this Report. IIR discloses that from time to time it or its officers, employees and related bodies corporate may have an interest in the securities, directly or indirectly, which are the subject of these statements and/or recommendations (if any) and may buy or sell securities in the companies mentioned in this publication; may affect transactions which may not be consistent with the statements and/or recommendations (if any) in this publication; may have directorships in the companies mentioned in this publication; and/or may perform paid services for the companies that are the subject of such statements and/or recommendations (if any).

However, under no circumstances has IIR been influenced, either directly or indirectly, in making any statements and/or recommendations (if any) contained in this Report.

The information contained in this publication must be read in conjunction with the Legal Notice that can be located at http://www.independentresearch.com.au/Public/Disclaimer.aspx

For more information regarding our services please refer to our website www.independentresearch.com.au

INDEPENDENT INVESTMENT RESEARCH

Independent Investment Research Pty Limited Locked Bag 7 Australia Square Sydney NSW 1216 Phone 61 2 8296 1162 ABN 90 111 536 700